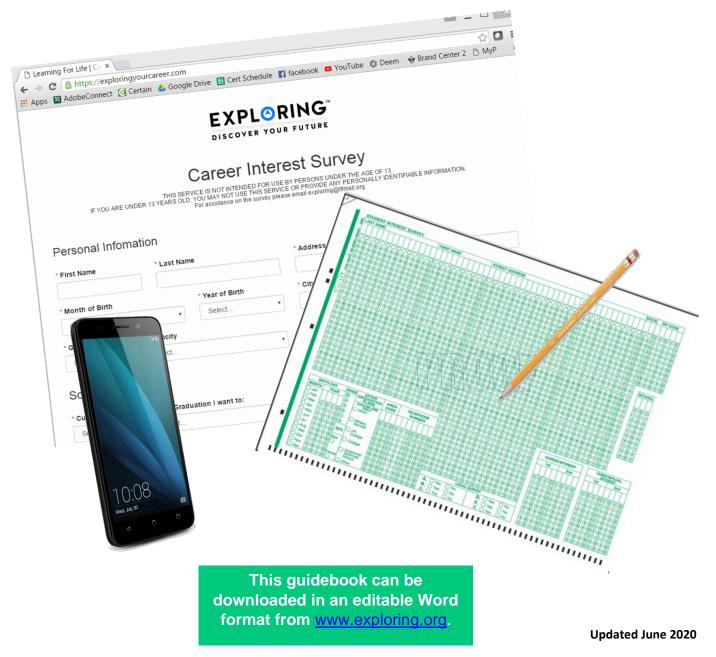


# Career Interest Survey Guidebook



1



# **Career Interest Survey Guidebook**

## **TABLE OF CONTENTS**

SE	CTIC	ON 1.	Preparing for a Sales Conversation	4		
A.	Bei	enefits to schools and councils				
B.	Но	w ma	ny surveys do I need?	4		
CE	CTIC	201.2	At a Clause	_		
SE	CHC	JN Z.	At-a-Glance	5		
SE	CTIC	ON 3.	Marketing/Promoting			
Α.	Tip	S		6		
В.	Ov	Overcoming Career Interest Survey Objections 7				
C.	U.S	U.S. Department of Education Support				
D.	Co	nfider	ntiality Statements	9		
0=		201.0				
SE			Cost to Council			
A.			areer Interest Survey			
В.	Sca	antron	Career Interest Survey	11		
SE	CTIC	ON 5.	Online Career Interest Survey Process			
Α.		Step-by-Step Summary				
В.	Ste	p-by-	Step Detailed Explanation	14		
	1.	1. School Buy-in and Structured Delivery Methods				
			Online Career Interest Survey Agreement (see Appendix)			
	2.	Accessing Council Administration Site				
		a)	Setting up a council user account	14		
		b)	Adding Yes/No questions	16		
		c)	Creating, adding, and deleting sponsors			
	3.	Gen	erating Reports			
			Generating Reports	19		

## SECTION 6. Scantron Career Interest Survey Process 2. **Scanning Options** (1) Downloading ScanTools Application files .......23 **Generating Reports** b) **Report Generation** (1) Maintenance (adding school codes and "Yes"/"No" questions)......30 (2) Browse/import data......32 (b) (c) (d) (e) SECTION 7. Scantron Troubleshooting No Records Found 37 В. C. SECTION 8. Suggested Annual Work Schedule ......41 **SECTION 9. Appendix** Scantron Scanning Council Form ...... 50 Scantron Scanning School Form ...... 51 SAMPLE LETTER to Students: Open house Invitation (also ref: Exploring Guidebook, Ch. 3) ............... 58

## **SECTION 1: Preparing for a Sales Conversation**

Exploring is a career education program for middle and high school—age young men and women based on a unique and dynamic relationship between youth and the organizations in their communities. Local organizations are matched to the interests of young people in the community using the Career Interest Survey, either in Scantron format or online. The result is a program of activities that helps youth pursue their special interests, grow, and develop. Many times these programs provide a hands-on experience, career preparation, and college endorsement.

Success in organizing Exploring posts/clubs and identifying career seminar topics starts with the ability to identify the "market"; that is, being able to determine the career interests of students. The best method for Learning for Life to achieve this is by conducting an annual survey of all middle and high school students.

The purpose of this survey is twofold: to support school counselors in their work and to grow membership in the Exploring program. Survey results are generated into a variety of reports including the following information: student names, addresses, phone numbers, grades, ages, after graduation plans, and schools. This information is used to invite students to join Exploring posts/clubs in their interest areas. The Career Interest Survey provides the best method for collecting market research. By utilizing the survey in each middle and high school in your area, your local program will have:

## Purposes for Councils

- Provides contact information of students who could be invited to join a post, a club, or even a crew.
- Demonstrates to prospective participating organizations just how many high school students could join their program.
- Builds relationships with participating schools.

## Purposes for Schools

- Helps schools meet their state law to provide a four-year course plan for high school students.
- Identifies popular career interests that may result in new and relevant career elective classes.
- Provides data for grant writing.

### Benefits to Schools That Participate

- Survey is conducted at no cost to school.
- Results are not sold or given away.
- Scantron or online survey options are available.
- Survey takes only six to 10 minutes to complete.
- The Scantron and online surveys both have a place for schools to ask students any six (6) questions requiring a "Yes" or "No" response.
- The survey results can be very helpful for guidance counselors when meeting with students about career and college planning or planning college and career fairs.
- The survey will connect most students with real-world career experiences in popular careers through the Exploring program.
- The survey may help counselors meet state mandated requirements for career planning.

**HOW MANY SURVEYS DO I NEED?** 

Membership Goal x 20 = Number of surveys needed

# **SECTION 2: At-a-Glance**

	ONLINE SURVEY	SCANTRON SURVEY
Cost to council	FREE to local councils	Cost of forms (see section 4)
Helps schools meet state law to provide a four- year course plan for high school students	✓	<b>✓</b>
Survey is conducted at no or little cost to school	✓	✓
Results are not sold or given away	✓	✓
Takes six to 10 minutes to complete	✓	✓
Place for schools to ask six (6) Yes/No questions	✓	✓
Council generates its own reports	✓	✓
Reports available: alphabetical roster, roster by hobby, roster by career, school summary, etc.	✓	✓
Scanning (see section 6)		Free through national with 10 business day turn around
Over 200 career choices	✓	<b>✓</b>
53 hobby choices	✓	✓
Survey accessed over a secure website for safe access	✓	
Student may access survey 24/7 to complete the survey	✓	
Students under 13 years old may take the survey		✓

## **SECTION 3: Marketing/Promoting**

Learning for Life must build and continue to maintain strong relationships with school officials. All the work that goes into the Career Interest Survey can be endangered if the school refuses to survey or does an incomplete job. The Exploring Committee must continually promote the purpose of the survey as a *service* to the school and to local Exploring posts/clubs to strengthen the school's career education efforts.

For Exploring, the survey provides a "market analysis" to determine what kinds of posts/clubs to organize in the communities surrounding the schools that participate. For example, if 200 students list law as a career choice, then the council's Exploring Committee knows to look for an organization, such as a law firm, bar association, etc., that could organize an Exploring program specializing in law. Similarly, if students express an interest in law, local lawyers might be invited to present at career fairs or other speaking engagements on behalf of the Exploring program or the schools.

The market is determined by tabulating results from the student Career Interest Survey. The names and addresses of students interested in each subject are available during the organization of a post/club or development of a senior high school program so they can be invited to join.

The Exploring Committee may organize a task force to help with the Career Interest Survey. The role of the task force would be:

- To establish the best method for distribution and collection of the surveys
- To develop support material for the school and teachers to assist with the implementation of the survey
- To cultivate relationships with school administrators to ensure the survey's completion
- To review the processing of the survey

The task force should include administrators who have influence in the educational community.

## A. Tips

- 1. Host an annual meeting (possibly including a meal) where volunteers on the Learning for Life/Exploring committee, teachers using the senior high school program, and leaders of organizations with Exploring posts/clubs demonstrate to school officials their enthusiasm for Exploring's ability to help the schools.
- Keep good lines of communication open with school administrators. The Exploring committee should plan regular visits to middle and high school principals and counselors. School superintendents and boards should be informed about Learning for Life/Exploring.
- Emphasize that we are asking for only about 10 minutes of student time each year. In exchange, schools will get information that can help counselors with individual students and can support school curriculum and career education plans.
- 4. Note that this career interest survey allows students to self-identify with career fields in which they are interested, as opposed to an aptitude test that tells students the areas in which they might excel. For this reason, the career interest survey can supplement an aptitude test that a school might already facilitate with their students.

- 5. Start the conversation about the career interest survey with a career teacher or career counselor first, before any other school personnel. The people who work in these roles will already have an understanding for career education and will have more to discuss with you about a career interest survey.
- 6. When you return survey results to schools, consider returning them in both printed and electronic formats. Also add simple charts or graphs that summarize the data by grade, career, hobby, etc.

## B. Overcoming Career Interest Survey Objections

- 1. We don't do surveys ...
  - Is there a particular reason why?
  - How do you collect your students' career interest data?

NOTE: Most states have a career education law that requires schools to collect data on their students' career interests. This helps the school determine the electives and career tracks they offer to their student body.

- 2. We already do too many surveys ...
  - How much does that cost you each year? Ours is free!
  - Our survey allows students to tell us what their interests are, rather than the survey telling them what they should be interested in.
- 3. We never received the results last time ...
  - I can't speak to that. I'm new and give you my word I will personally deliver them to you. Would you prefer hard copy or electronic results?
- 4. We don't release confidential information ...
  - Good, we don't either! The US Dept of Education calls the information we collect "Directory Information". It's the same info that's found in the school's student directory.
  - The privacy of our youth is our top priority as well. In fact, the US Dept of Ed wrote a letter explaining how schools can administer our survey without breaking any of the FERPA and PPRA laws. Here's a copy of the letter.
- 5. We have our own data ...
  - Great! Would you be willing to share. Share just the numbers, not the names? The numbers will help me identify which businesses I should talk to about starting a hands-on Exploring program for your students to join. Exploring is like an extension of the classroom – hands-on interactive experience in real places of business.
  - When they say "yes", respond: Now to be fair, we're going to go talk with the hospital CEO, fire chief, police chief, and president of the bar association and help them organize career programs for a few hours a month. They are going to want to invite your students and their parents to an open house. ... (pause) If I bring invitations back, would you make sure all the right students receive the invitations? (Wait for answer) I'd even be willing to sit in your office and put name labels on them for you if you print the labels. NOTE: This accomplishes the same intent of finding out how many students are interested in a career and gets an invitation sent to them.

- Ask to review the school's material. It may be that the Learning for Life survey is better.
   Learning for Life has gained much experience as a national organization in conducting this survey all over the nation.
- Suggest that Learning for Life conduct the survey for the school to save its staff time. Perhaps our survey could replace theirs.
- Ask whether you can get names from their survey for use by organizations using Learning for Life programs. In this case, you may no longer be in control, but this is better than having no names at all.
- Try to persuade the school to conduct the Learning for Life survey because of the merits of involving their students in Learning for Life programs.
- Ask if their survey is costing them money and if so, promote the fact that you can provide the survey at no cost to the school.
- 6. The principal/board has to approve/already said no....
  - If you believe this survey would be beneficial to your school and your students, I'd be happy to visit with your principal. Would you introduce me?
  - Why did they say no?
  - When is the next school board meeting?

## C. U.S. Department of Education Support

Questions pertaining to the Family Educational Rights and Privacy Act (FERPA) or Protection of Pupil Rights Amendment (PPRA) laws.

The U.S. Department of Education, Family Policy Compliance Office supports the Career Interest Surveys. It has provided a letter (see appendix) outlining the methods that councils and schools can use to administer the Career Interest Survey without breaking FERPA (Family Educational Rights and Privacy Act) or PPRA (Protection of Pupil Rights Amendment) laws.

Refer to the appendix for:

- Cover letter to local councils
- Full, 3-page DOE letter of support

More information on FERPA:

http://www2.ed.gov/policy/gen/guid/fpco/ferpa/index.html

More information on PPRA:

http://www2.ed.gov/policy/gen/guid/fpco/ppra/parents.html

## D. Confidentiality Statement

## How Learning for Life & Exploring Collects and Uses Information from the Online Career Interest Survey

Learning for Life collects and sorts directory information, career interests and hobby interests from people who are 13 years of age and older. The web-based survey uses both software and server based best practices to provide data security for our users and respondents. We collect the following types of information about respondents:

## *Information respondents provide us through the application:*

We request specific information from respondents such as name, age, address, contact information and other demographic information. We also retain any submissions respondents send through the application. We use this information to operate, maintain, and provide to the National Office, Schools and Associated Internal organizations the information and functionality of the application.

This information is used internally and only shared with organizations officially registered with the Exploring program and with the institutions from which respondents are associated. We abide by the Statutes and Laws of the Federal Government concerning the release of collected information only use the data for analysis and services provided by our organization in relation to its mission.

## **Analytics information:**

We may directly collect analytics data, or use third-party analytics tools and services, to help us measure application traffic and usage trends for the application. These tools collect information sent by respondents' browser or mobile device, including the pages respondents visit and other information that assists us in improving the application. We collect and use this information in aggregate form such that it cannot reasonably be manipulated to identify individual respondents.

## **Cookies information:**

When respondents visit the application, we may transmit one or more cookies — a small text file containing a string of alphanumeric characters — to respondents' computer that uniquely identifies respondents browser and lets us help respondents log in faster and improve respondents' navigation of the website. A cookie may also convey information to us about how respondents use the application (e.g., the pages respondents view, the links respondents' click and other actions respondents take on the service), and allow us to track respondents usage of the application over time. A persistent cookie remains on respondents' hard drive after respondents close respondents' browser. Persistent cookies may be used by respondents' browser on subsequent visits to the site.

#### Use of certain service type information we collect about respondents:

We use or may use cookies, device identifiers, location data and clear gifs information to: (a) remember information so that respondents will not have to re-enter it during respondents visit or the next time respondents visit the site; (b) provide custom, personalized content and information; (c) to provide and monitor the effectiveness of our service; (d) monitor aggregate metrics such as total number of visitors, traffic, and demographic patterns; (e) diagnose or fix technology problems; (f) help respondents efficiently access respondents information after respondents' sign in.

## **Sharing of Respondents Information**

We will not rent, sell or share respondents' information with third parties outside the purposes and mission of the Learning for Life and Exploring. We may share respondents' information with organizations officially registered with the Exploring program and with education institutions from which the data was collected as noted below:

- Who we may share respondents' information with: We may share respondents' information with school districts
  through local exploring representatives for the purpose of providing the information as is reasonably necessary
  to deliver the application, and we will require that such school districts comply with this privacy policy, or
  operate under a similar privacy policy.
- Who can see submitted content: Any information that respondents voluntarily disclose for posting to the
  application becomes available to the Learning for Life organization and information may not be removable, as
  copies may remain viewable in cached and archived pages of the application, or if other exploring
  representatives have copied or saved the information. If respondents do not wish respondents information to
  be available to the Learning for Life organization, please do not use the application.

### *Instances where we are required to share respondents' information:*

Learning for Life will disclose respondents' information where required to do so by law or subpoena or if we reasonably believe that such action is necessary to (a) comply with the law and the reasonable requests of law enforcement; (b) to enforce our Terms of Use or to protect the security, quality or integrity of our application, and/or (c) to exercise or protect the rights, property, or personal safety of Learning for Life Users, or others.

## **How We Store and Protect Respondents Information**

#### Keeping respondents information safe:

Learning for Life & Exploring cares about the security of respondents' information, and uses commercially reasonable safeguards to preserve the integrity and security of all information collected through the application. To protect respondents' privacy and security, we take steps to verify the identity of persons before granting administrator access to the application or its reports. Learning for Life cannot ensure or warrant the security of any information respondents transmit to Learning for Life or guarantee that information on the application may not be accessed, disclosed, altered, or destroyed.-Learning for Life is not responsible for the functionality or security measures of any third party.

#### *Compromise of information:*

In the event that any information under our control is compromised as a result of a breach of security, Learning for Life will take reasonable steps to investigate the situation and where appropriate, notify those individuals whose information may have been compromised and take other steps, in accordance with any applicable laws and regulations.

#### **User Choices about Account Information**

We make every effort to promptly process all account information or security requests. If users have any questions about reviewing or modifying user account information, users can contact us directly at exploring@lflmail.org.

#### How long we keep user private profile information:

Following termination of a user's account, Learning for Life may retain users private profile information for a commercially reasonable time for backup, archival, or audit purposes. For the avoidance of doubt, any information that user choose to make public on the service may not be removable.

## **SECTION 4: Cost to Council**

## A. Online Career Interest Survey

The annual fee for a council to have access to its online survey data is based on the council's classification:

Council Classification	Annual Fee
Any council that commits to participate in Exploring Explosion*	FREE
500	\$0
400	\$0
300	\$0
200	\$0
100	<b>\$0</b>

<sup>\*</sup>For more information go to www.exploringexplosion.org.

## **B.** Scantron Career Interest Survey

The cost to councils for the Scantron survey forms could include:

1. Purchase of the forms from the National Distribution Center using the LFL Supply Order Form (download from the FORMS section of the LFL internal site in MyBSA). Current pricing:

SKU	Item	Qty	Cost
618833	Scantron, 30/pk	1	\$3.49 ea
618833	Scantron, 30/pk	10-19	\$2.99 ea
618833	Scantron, 30/pk	20+	\$2.49 ea
629090	Scantron, 500/pk	1	\$41.29 ea
629090	Scantron, 500/pk	10-19	\$40.99 ea
629090	Scantron, 500/pk	20+	\$37.19 ea

- 2. Shipping fees to send Scantron survey forms to the Learning for Life National Service Center (10 business day turn around).
- 3. Free scanning is offered through the Learning for Life National Service Center but if you would like to purchase a Scantron scanner and the ScanTools software you may contact Scantron at <a href="mailto:scantron.com">scantron.com</a> for a pricing quote.

## **SECTION 5: Online Career Interest Survey Process**

"Since 2010, our school district has implemented a bold vision we call Going GLOBAL (Growing Learning Opportunities Beyond All Limits). Providing adequate technology tools and resources is essential to fulfilling this vision. In grades 6-12, all Rutherford County Schools' students are provided a laptop computer for use at school and at home. Because this 1:1 access to technology allowed our students to easily and quickly participate in the career interest survey, additional career Exploring programs are being created by the Boy Scouts of America to help our students determine career paths that most closely align to their interests and talents. I appreciate local Scouting professional, Travis Walker, our teachers, and our administrative staff for their efforts in creating new learning opportunities for our students."

Janet H. Mason, Ed. D. Superintendent Rutherford County Schools - North Carolina

## A. Step-by-Step Summary

- 1. Be sure schools are capable and willing to facilitate an Online Career Interest Survey with their students. Work with schools to develop a structured delivery method on the school campus to be sure you capture as many students as possible. (School Counselor "Warm-Up" letter in Appendix.)
- Submit the Online Career Interest Survey Agreement (see Appendix) to the national office at
   <u>exploring@lflmail.org</u>. Each council can register for up to 5 user accounts at
   <u>www.exploringyourcareer.com/signup</u>. Users must be approved by the Scout executive. DO NOT

   SHARE LOGIN INFORMATION WITH NON-EMPLOYEES.
- 3. Have each school district check to be sure that all their school campus name(s) are listed in the drop down menu on the survey. If any additions or changes need to be made email the SCHOOL NAME, SCHOOL CITY, ST & ZIP to <a href="mailto:exploring@lflmail.org">exploring@lflmail.org</a>.
- 4. Also add the optional Yes/No questions and/or sponsor logos.
- 5. Generate reports for school use. We recommend the following reports be delivered to the school:
  - Alphabetical roster
  - Roster by career
  - Roster by hobby

Evaluate results on each campus and determine the students' top career interests using the "school summary" report. Identify business leaders within these industries in the community and visit with them about starting an Exploring program.

To access the online career interest survey, scan the QR code or

go to www.exploringyourcareer.com.



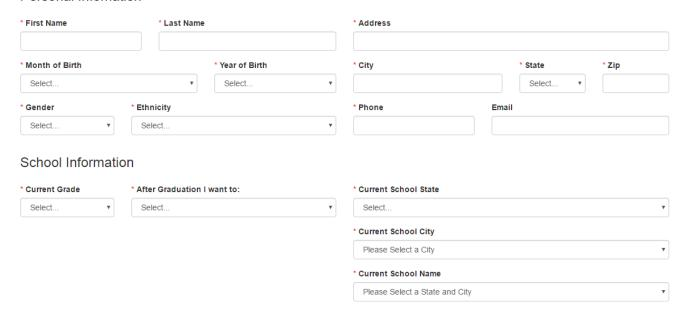
## Career Interest Survey

THIS SERVICE IS NOT INTENDED FOR USE BY PERSONS UNDER THE AGE OF 13.

IF YOU ARE UNDER 13 YEARS OLD, YOU MAY NOT USE THIS SERVICE OR PROVIDE ANY PERSONALLY IDENTIFIABLE INFORMATION.

For assistance on the survey please email exploring@lflmail.org

#### Personal Infomation



## **TIP #1**

Make sure all of the schools in your community are listed on the "Current School Name" drop down menu. If a school is missing or incorrect, email the school NAME, CITY, ST, ZIP to \_\_\_\_\_ and give us 5 business days to make the change.

## **TIP #2**

If a school wishes for its students to NOT enter their names, addresses or phone numbers, simply instruct the teacher (via the teacher instruction sheet – see appendix) to instruct students to enter "n/a" OR a student ID# instead.

## B. Step-by-Step Detailed Explanation

## 1. School Buy-In and Structured Delivery Methods

Discuss structured delivery methods with the school contact person in an effort to capture data on as many students as possible. Be sure you both agree on the timeline and method. Here are a few suggestions for setting a date and time to facilitate the surveys. No online data may be collected from students younger than 13 years old. They must use the Scantron paper surveys.

- Some campuses have an advisory/homeroom/study period that every student has on his or her schedule. This is a perfect time to capture the entire student body.
- The school counselor will announce on the PA system at 11 a.m. (for example) that it's time to stop for 10 minutes all over campus to complete the survey.
- No matter the grade level, every student has either an English class or a history class. The school contact person might decide that every history teacher facilitates the survey with all of his or her students.
- No matter the delivery method, provide a Teacher Instruction Sheet describing the steps that should be taken in each classroom (see appendix).

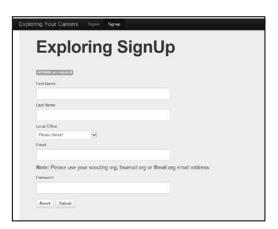
## 2. Accessing Council Administration Site

Council users access the council administration site at <a href="https://www.exploringyourcareer.com/signup">www.exploringyourcareer.com/signup</a>. Council log-in information is provided via email after payment is received at the National Learning for Life office.

- a) Setting up a Council User Account
- Click on the New Users link, fill in your name, council name, and email address. Users create their own password. User accounts will be activated and remain active for one (1) year. For security reasons, users MUST use a scouting org. bsamail org. or Iflmai

users MUST use a <u>scouting.org</u>, <u>bsamail.org</u>, or <u>lflmail.org</u> email address. To set up an <u>lflmail.org</u> account, contact the Member Care Contact Center at 855-707-2644.

 Complete the form. You MUST use your scouting.org, bsamail.org, or Iflmail.org email account.

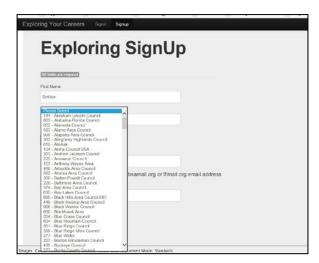


**Welcome to Exploring Your Careers** 

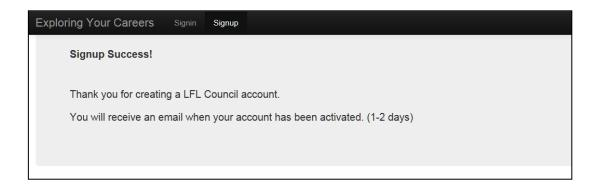
**Existing Users** 

**New Users** 

• Select your council from the alphabetical drop-down list.

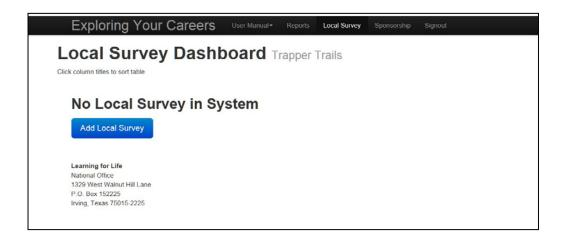


• If you do not receive an email after three (3) days, contact 972-580-2433 for account activation.

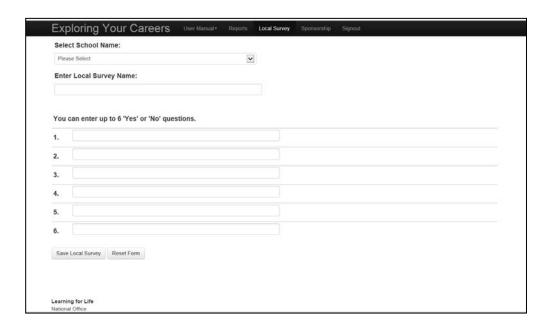


## b) Adding Yes/No Questions

- Click on Local Survey in the toolbar at the top of the page.
- Click on Add Local Survey to begin.



- Select the school name from the drop-down menu.
- Name the survey.
- Enter up to six (6) questions.
- Save the survey or reset the form.



c) Creating, adding, and deleting sponsor logos

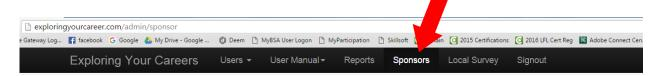
Each council that purchases and is set up for the Learning for Life Online Career Interest Survey will have the ability to create, add, and delete sponsors for their council area survey. The sponsors will appear on the thank you page once the student completes the survey. Placement is in both the upper right and left corners. Up to two sponsor logos can be added. Each can be clickable to a designated link such as a website for the student to learn more about the sponsor. If no sponsors are scheduled to appear on the thank you page, a blank white space will appear.



Sponsored by the following Local Sponsors

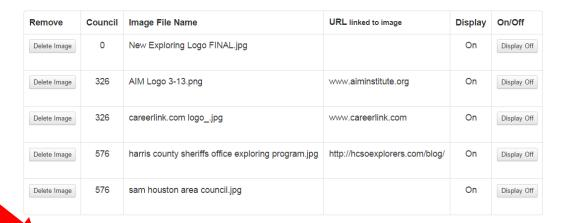


- Click on **Sponsors** at the top of the page.
- Click on Add a Sponsor Image.



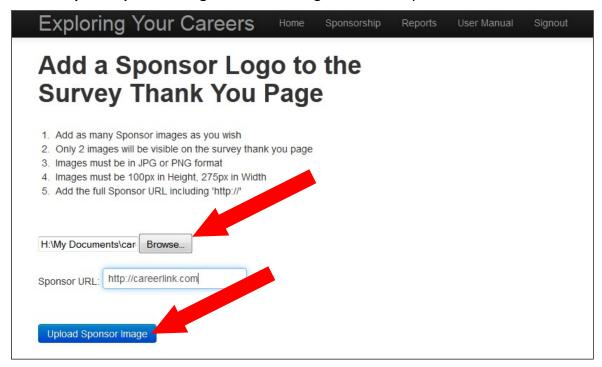
## Sponsorship Dashboard All sponsorship images shown

Click column titles to sort table

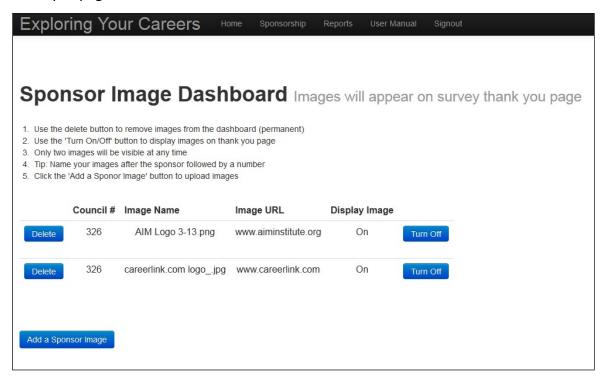


Add a Sponsor Image to any council

- Click on Browse to locate the image you want to add or type in the URL.
- Click on **Upload Sponsor Image** to add the image to the survey.



Once you have selected your logo image and inserted a URL link, you simply click on the Turn
On or Turn Off buttons to make the logo image live on the Online Career Interest Survey
thank you page.

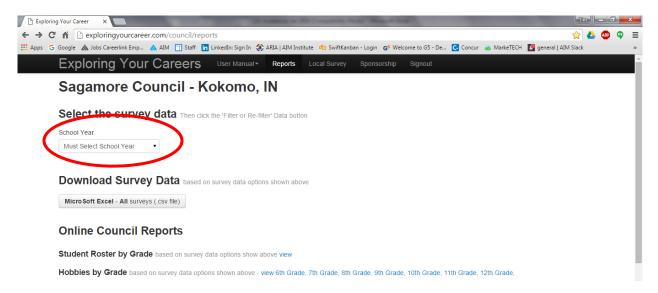


## 3. Generating Reports (Online Career Interest Survey)

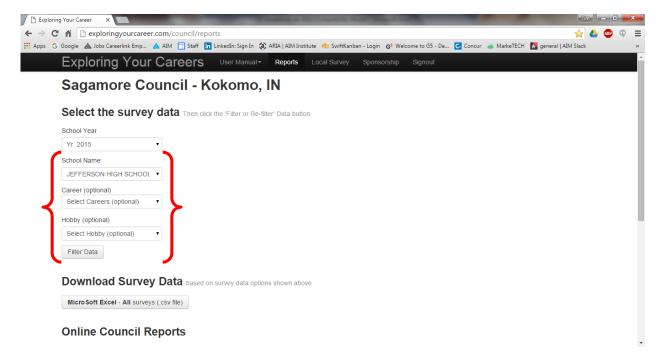
The "reports" section of the administration site has undergone some major updates! One of the biggest changes from the previous report page is the ability to get reports from an online reports tool. It is accessible from the "Reports" page in the administration tool of the page. It can be found at the following address: <a href="http://exploringyourcareer.com/council/reports/">http://exploringyourcareer.com/council/reports/</a>

To access the page, the site does require the sign-in information that was previously provided to you. The reports section now contains the ability to access the main reports online. You will find them prominently displayed on the bottom half of the page. In order to get the information that you are looking to obtain, we have added some filters that will allow you to specify the information by school year, school name, career and hobby.

1. First, you must select the year of data that you are looking to see.



2. Once you have selected the year, you will see the other options appear on the screen.



### To Downlod the survey data:

Each category provides a dropdown that allows you to limit the data that is needed for you to be get to the data you desire. Once you have the correct categories selected, you can press the "Filter Data" button and it will set the search for a download to occur. Then, press the "Microsoft Excel – All surveys (csv file)" button and it will download the survey data requested in an Excel spreadsheet. Each time that you change any of the categories you will see the "Filter Data" button change to a "Re-filter Data" button. You must press this in order for the new categories to be set. Any mailing labels needed can then be done through the Microsoft Excel program for now. A mailing label feature will be added to the this reports page soon.

## To view online reports:

On the bottom half of the page, you will also see links to online council reports that are available as well. The process for this is very much the same. You will be able to set the categories that you would like to see data. Once that is set, you can click the "Filter Data" button and it will set the parameters for your search. Then click the report that you would like to see and the data will populate into a webpage that is available for you to view. To change the categories for your search simply go back to the parameters on the reports page, change the parameters and click the "Re-Filter Data" button. You can then click on the "view" link on the report that you are interested in and the data will populate a web page with the results.

The Access databases are currently not available and have been replaced with this online resource. The Excel spreadsheets will remain available for you to use on a regular basis.

## **SECTION 6: Scantron Career Interest Survey Process**


## A. Step-by-Step Summary


- 1. Be sure schools are capable and willing to facilitate a Scantron survey with their students. Work with schools to develop a structured delivery method on the school campus to be sure you capture as many students as possible.
- 2. Order your surveys (30-pk SKU 618833, 500-pk SKU 629090) from the National Distribution Center (order form found at MyBSA > Resources > Learning for Life > Exploring > Misc). *Fujitsu survey forms were discontinued January 1, 2015.*
- 3. Your office assigns each school a three-digit school code. It is your responsibility to save and keep track of your own school code assignments. Keep a master list. Each student form must have the correct code number in order to produce reports using the report generator. The school code will be necessary later in the report generation process. School codes are pre-assigned for the Online Career Interest Survey.
- 4. Determine whether you will be scanning the survey forms locally or sending the surveys to national for free scanning.
- 5. Proofread your Scantron forms BEFORE scanning them. Make sure:
  - a) Students used No. 2 pencil, NOT PEN.
  - b) All applicable bubbles are filled in. Proofread your surveys **before** you ship them. **Fill in missing bubbles.**
  - c) The three-digit school code is bubbled in.
  - d) Discard forms without student names OR career/hobby options completed.
  - e) Complete the Free Scanning Forms (see appendix) and place in box to be shipped.
- 6. The report generator and ScanTools application files are compatible only with the forms ordered from the National Distribution Center.

# COPIES OF THE FORMS OR CUSTOM FORMS WILL NOT SCAN & WILL RESULT IN NULL DATA.

- 7. Generate selective reports for school use. We recommend the following reports be delivered to the school:
  - Alphabetical Roster
  - Career Interest Roster
  - Hobby Interest Roster
- 8. Reports useful to the council:
  - Career/Hobby Summary by School This will tell you how many students are interested in particular careers, which will guide you in approaching businesses about starting an Exploring program.
  - Mailing labels for open house invitation letters.

9. Evaluate results on each campus and determine the students' top career interests. Identify business leaders within these industries in the community and visit with them about starting an Exploring program.





## B. Step-by-Step Detailed Explanation

## 1. School Buy-in and Structured Delivery Methods

In an effort to capture data on as many students as possible, it is necessary to discuss survey facilitation options with the school contact person. Be sure you both agree on the timeline and method. Here are a few suggestions for setting a date and time to facilitate the surveys:

Some campuses have an advisory/homeroom/study period that every student has on his or her schedule. This is a perfect time to capture the entire student body.

- The school counselor will announce on the PA system at 11 a.m. (for example) that it's time to stop for 10 minutes all over campus to complete the survey.
- No matter the grade level, every student has either an English class or a history class. The school
  contact person might decide that every history teacher facilitates the survey with all of his or
  her students.
- Distribute your forms to the schools. Remember to include the Teacher Instruction Sheet (see appendix) with each classroom set of surveys.

## 2. Scanning Options

## a) National Scanning:

If you do not have access to a Scantron/NCS scanner, you can take advantage of the scanning service provided by the Learning for Life National Service Center. Here's how:


- 1. Complete the Scantron Scanning Council Form and Scantron Scanning School Form, see appendix.
- 2. Proofread all Scantrons. Fill in empty/skipped bubbles with a No. 2 pencil.
- 3. Arrange all Scantrons so they are all face up and facing the same direction. If you do not arrange your Scantrons as directed, we cannot guarantee a quick turn around time.
- 4. Ship your Scantrons <u>with a tracking number</u> and the forms mentioned in #1 directly to the Learning for Life National Service Center at: 1325 W. Walnut Hill Lane, Irving, TX 75038.
- 5. Within ten (10) business days you will receive an email with one .dlm file for each school.

b) Local Scanning:

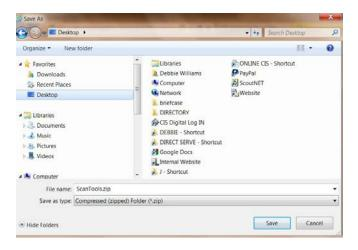
For councils who own their own scanner or use a local junior college/college scanner

## Requirements:

- Scantron scanner (purchased from Scantron, OpScan 4ES model)
- ScanTools software (purchased from Scantron)
- ScanTools application files (free at MyBSA>Resources>Learning for Life>Exploring> Career Interest Survey)
- Scantron form SKU 618833 (30 pk), SKU 629090 (500 pk) purchased from National Distribution Center
- (1) Downloading ScanTools Application files to your computer
  - The computer that works with the Scantron scanner MUST have ScanTools software
    installed and the ScanTools Application files loaded. The ScanTools Application files will
    communicate to the computer that works with the Scantron scanner how to format the
    Career Interest Survey data to be compatible with the Career Interest Survey report
    generator.
  - Go to MyBSA>Resources>Learning for Life>Exploring>Program>Career Interest Surveys to download the ScanTools Application Files.

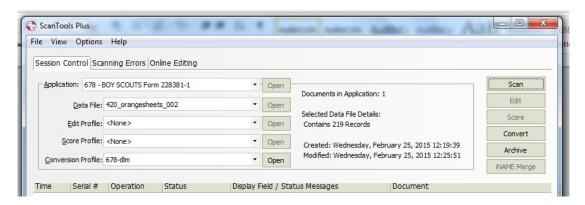


• To copy the files to your computer double-click the file name. The window on the left will appear. Select **Save as** and then the location you would like to save your files to. The files will save as a .zip file and you will have to use WinZip to open them. You will not be able to open and read the application files; only the scanner can read them.

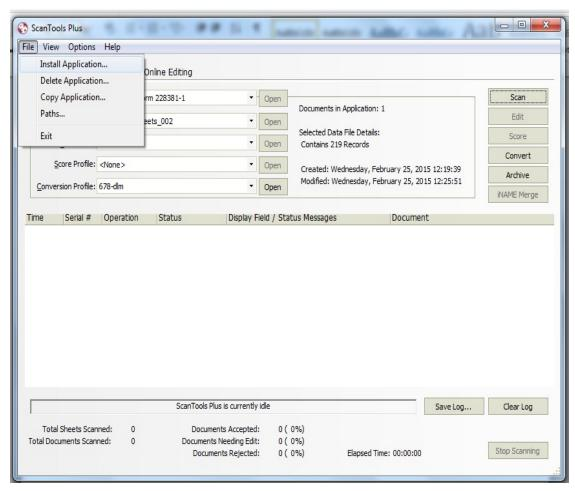


• Open your ScanTools software. The window looks different depending on what version of ScanTools software you are using. They will all work very similarly.

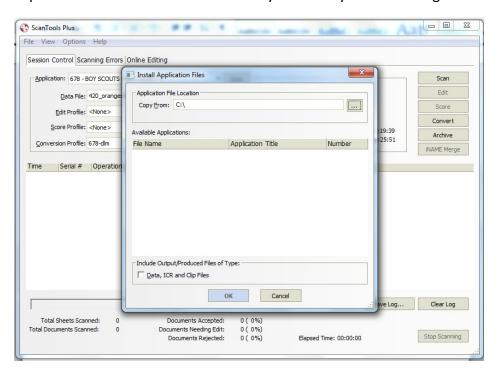
#### • Click File.



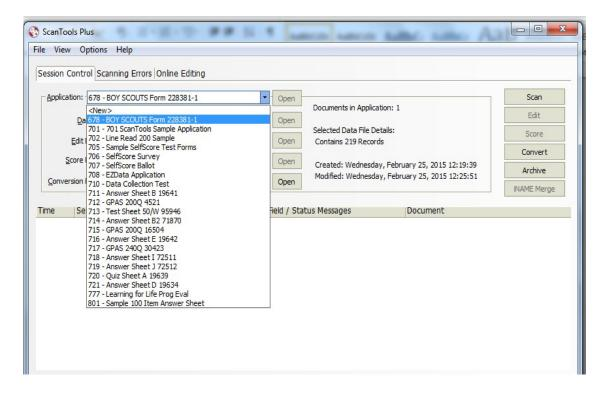
Select Install Application.



Select the location on your computer where you saved the ScanTools Application files copied from MyBSA>Resources>Learning for Life>Exploring>Career Interest Surveys.
 There will be three (3) files: 678.\$ep, 678-dlm.\$cp, and Z678.SDS. You will not be able to open and view these files because they are strictly for formatting.



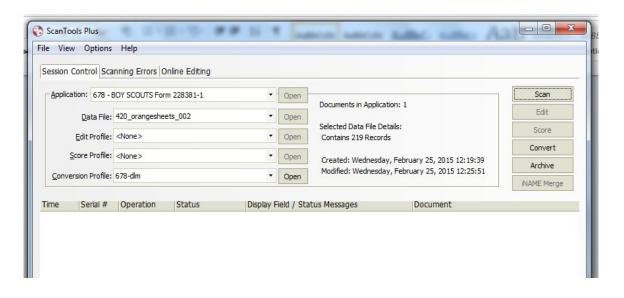
• The Application file **678** – **BOY SCOUTS Form 228381-1** is now available for use when scanning the Scantron Career Interest Survey forms.



The profile settings should be as follows:

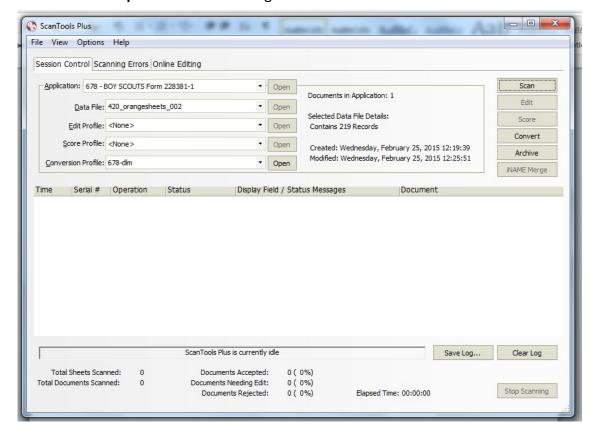
Edit Profile: <None>Score Profile: <None>

- Conversion Profile: 678-dlm

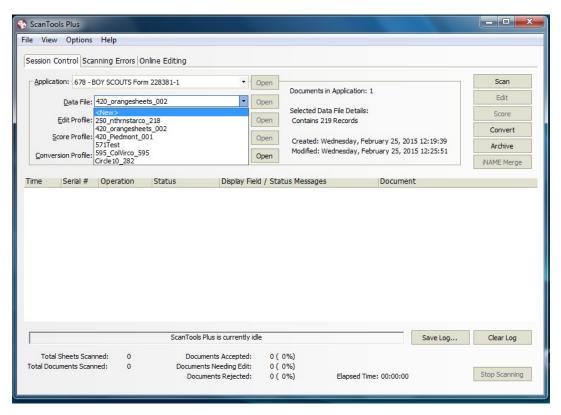


## (2) Scanning the Surveys

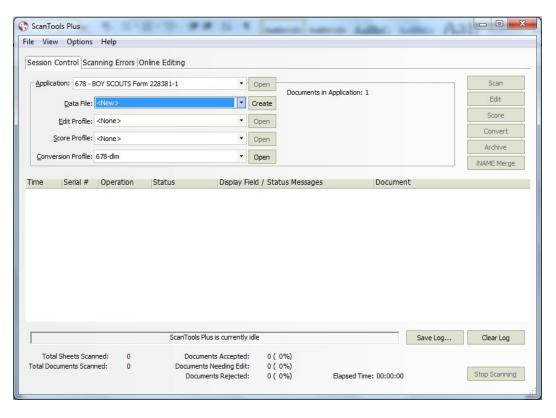
• Click on the Open button to the right of Data File.



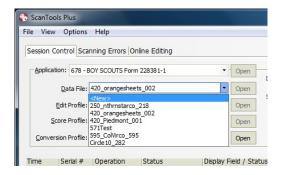
• In the drop-down window, select <New>.



• Name your file and click on **Create**. Select your file name before scanning. Load your scanner with your survey forms and click **Scan** to begin.



 After the survey forms have been scanned, you must convert and save your scanned data as a .dlm or delimited file.




## 3. Generating Reports

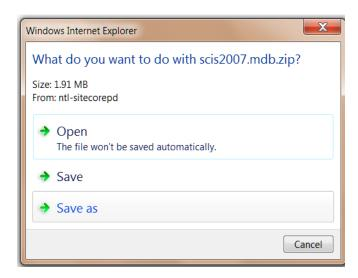
a) Downloading the Access Report Generator:

The Career Interest Survey Report Generator is a Microsoft Access program. You must have the complete version of Access installed on your computer for this to work.

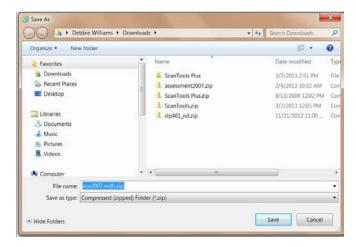
To begin loading the report generator, go to MyBSA > Resources > Learning for Life >
 Exploring > Marketing > Career Interest Surveys and click on the Career Interest Survey
 Report Generator link.



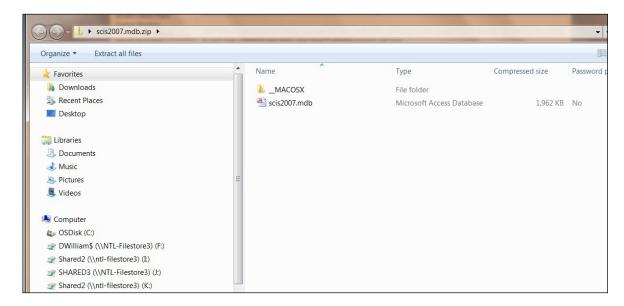
Click Save as to save the file.



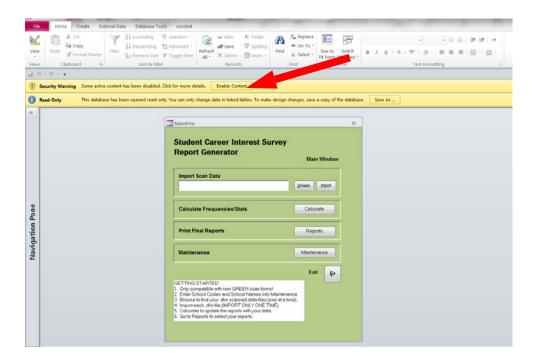
• Select the location where you want to save the database and click Save.



• Open the .mdb file to take you to the report generator.



Depending upon your version of Access, you may need to click on Enable Content
and/or save the file with another name using Save As in order to change the file from
read-only.



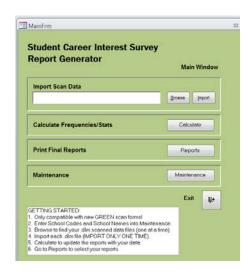
## b) Report Generation

NOTE: Each survey format – online and Scantron – requires a <u>different</u> report generator. The report generators are actually Microsoft Access databases. You will need a computer that already has Microsoft Access installed in order to use this tool.

The report generator works with data from the Scantron scanner. To find the report generator to save to your computer go to MyBSA>Resources>Learning for Life>Exploring>Forms>Career Interest Surveys.

Your computer must have a complete version of Access installed in order for the report generating process to be successful.

- (1) Maintenance (Adding School Codes and "Yes"/"No" Questions)
  - Open the Career Interest Survey report generator. In the main window, click on the Maintenance button. In the Maintenance window.



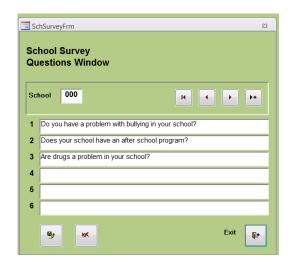
 Click on Enter/Edit Schools Information to input your three-digit school codes and school names. Save and exit to the main window if you don't have survey questions to add.





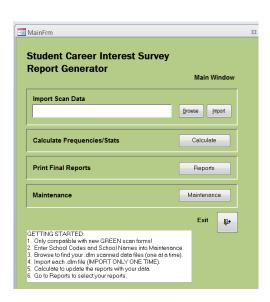
• Click on **Enter/Edit Survey Questions** to input the school code and six (6) "Yes"/"No" questions. Save and exit to the main window.



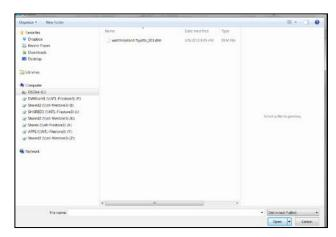


## (2) Browse/Import Data

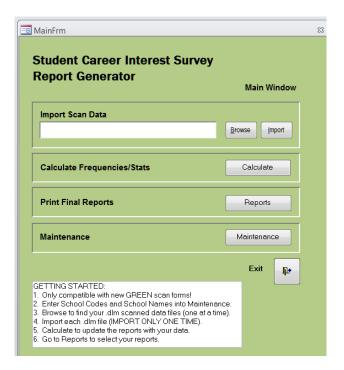
Locate your data by using the Browse button.



 Click on the .dlm file and select Open in the bottom right corner of the window to return to the Main window

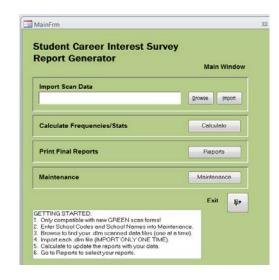


The file name and path for the file should appear in the Import Scan Data box. Now click the **Import** button and answer Yes to the prompt. You may import as many files as necessary, but you will have to import them one at a time. **CAUTION:** If you import a file more than once, you will have duplicate records in your reports. The only way to delete the duplicate files is to go into the Maintenance window and use Clear All Records. This will also clear all of your school codes and school names. You will be starting over.



## (3) Calculating Data

 After you have imported all of your .dlm files, click on Calculate and answer Yes to the prompt. When calculations are complete, you are ready to print the results. Any time you make changes to the report generator, click on Calculate to refresh or update your data.



## (4) Reports

At the Main window, click on **Reports**, and then click the **Open** button next to the type of report you need.




## (a) Council Reports

- Step 1 Select the report you want from the list of reports that have been developed for you.
- Step 2 —Click the button with the printer icon to go to a Print Preview window where you can either click on the Print icon to print your report or click on Exit (X) to return to the Council Reports menu.



NOTE: Career/Hobby reports in Print Preview are displayed together and you must minimize the report on top to view the other report.



## (b) Selective Reports

Step 1 – Select a report.

Step 2 – You will have different custom options depending upon your scanned data, maintenance information, and the report selection you made in Step 1. You can make up to five selections under each heading by clicking on the box to the left and then pressing **Ctrl** while clicking on your selections.

Step 3 –When you click on the printer icon (Step 3 in the image below) you will go to the print preview window where you can either click on the print icon to print your report or click on exit to return to the Selective Reports menu.

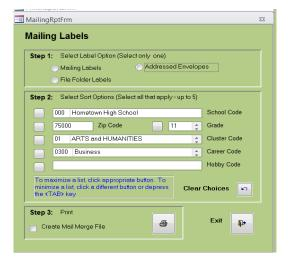


## (c) Mailing Labels

Step 1 – Choose the type of label you need.

Step 2 – You will have different custom options depending upon what selection you made in Step 1. You can make multiple selections in each box (school code, zip code, career, cluster, hobby, and grade). You can make up to five selections under each heading.

Step 3 – When you click on the Print icon, you will go to a Print Preview window where you can either click on the Print icon to print your labels or click on Exit (X) to return to the Mailing Labels menu.



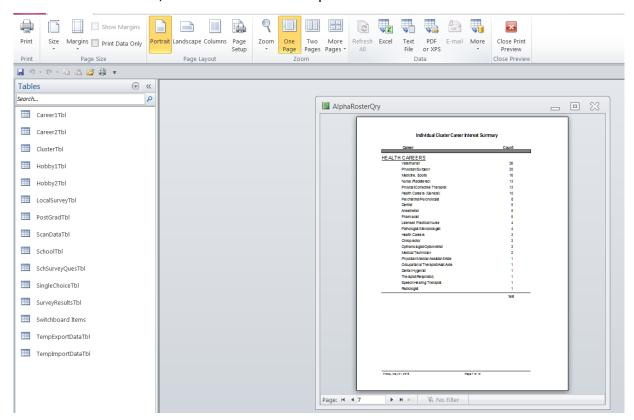
## (d) Local Survey (yes/no questions) Results Report

Enter your school code and click Print for your survey question results.



## (e) Saving Reports

In Print Preview mode, select the **PDF or XPS** option from the Data tab on the toolbar.



## **SECTION 7: Scantron Troubleshooting**

## A. No Records Found

Why did I get this message?

## Possible reasons:

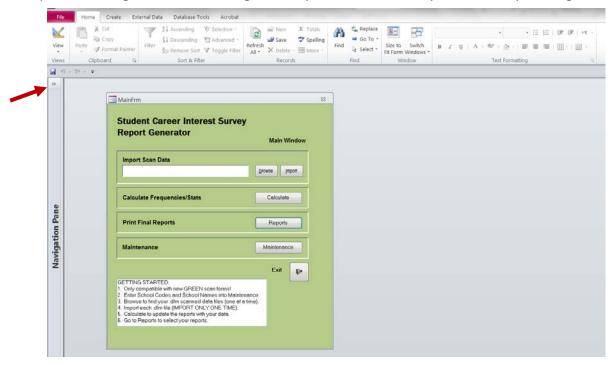
- No .dlm file(s) were imported.
- You did not use the Calculate function to update files.
- School codes have not been entered into the Maintenance window.



- Scanned data was converted to a .dlm format in Excel instead of using the Scantron scanner.
- Your computer does not have a complete version of Microsoft Access installed.

## **B. Editing Your Scanned Data**

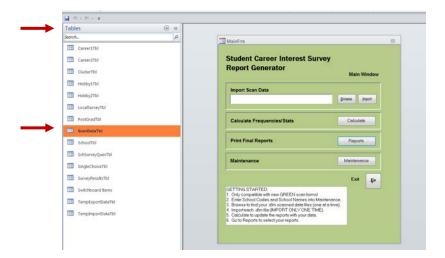
1. Open the Navigation Pane running vertically on the left side of your screen by clicking on the two arrows.



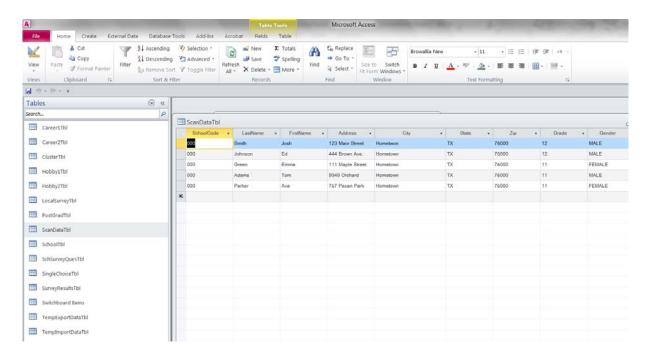
2. Open the Tables tab. If you are not already on the Tables tab, click the down arrow to open the menu and select **Tables**.



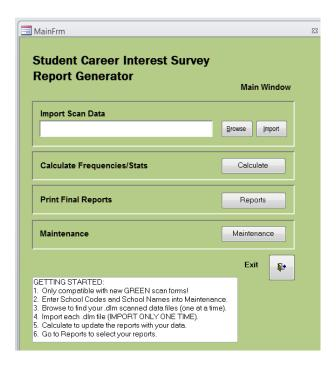
3. Under the Tables tab, double-click the **ScanDataTbl** file to open and see your data.



4. Any missing or bad data must be edited in order for the record to convert to Excel. Records with missing or bad data in the PostGrad, Career1, Career2, Rec1, or Rec2 fields will NOT convert to Excel. You can clean up your data in the ScanDataTbl table. You must SAVE your changes. To return to the Main window, minimize the ScanDataTbl file.



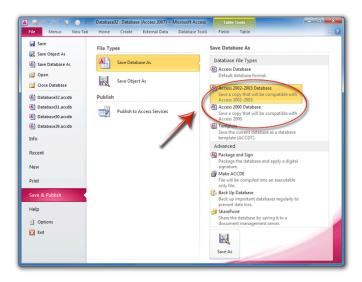
5. Click on the Calculate button to update your data and reports.



## C. Converting a Database for Office 2013

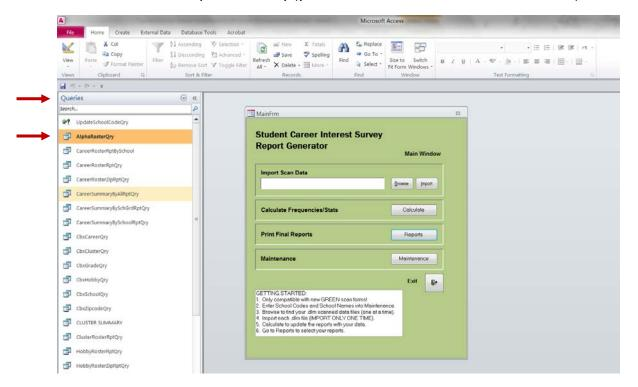
The functionality to convert a database can be found in the File tab:

- Click the File tab in Access.
- Then click the Save & Publish button in the left bar.
- In the middle area, click the Save Database As button under File Types.
- In the right pane, select the format that you want to convert your database into, such as Access 2000 Database, Access 2002–2003 Database, etc.

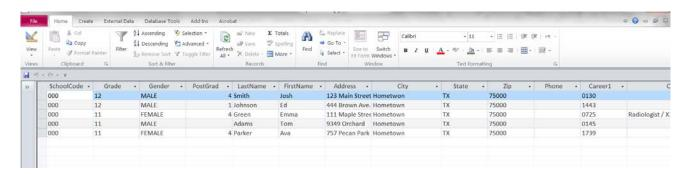


## D. Converting Career Interest Survey Data to an Excel Format

- Go to the Queries option in your Navigation Pane
- Double Click on AlphaRosterQry (your data with the career codes converted)



- Click on upper left-hand box of spreadsheet to select all of your data
- COPY
- Open Excel spreadsheet
- PASTE data
- Save file



If you need additional troubleshooting assistance, you may get technical support by entering an incident report in MyBSA using the Online Support Center located in the support gadget on the home page or call the Member Care Center at 1-855-707-2644.

## **SECTION 8: Suggested Annual Work Schedule**

JAN-FEB	MAR-MAY	JUNE-AUG	SEPT-NOV
Facilitate career interest surveys on campus	Analyze survey data for top student interests	Schedule and Facilitate All In One Program Planning Meetings	Support Open Houses
Obtain schools' own career interest data	Visit local businesses that match top interests		Confirm school commitments for next Jan-Feb

Once you have conducted a career interest survey and know the interest of the students in your community, how do you find businesses and organizations to organize Exploring programs related to those interests and needs? Start with the following:

- Chamber of Commerce listings
- Information from public libraries
- Advice from district/Learning for Life office volunteers
- Professional organizations
- Listing of all educational programs, including public and private schools
- Council board members' career fields

## What to look for in a participating organization

- The business or organization is civic-minded and interested in youth.
- The business or organization has ample employees or members to provide leadership.
- The business or organization has sufficient program resources to support the students' interest areas.
- You have sufficient survey names to recruit post or club participants. (On average, about 10 percent of those invited come to a first meeting.)
- The business or organizations has a need for a training program.
- The business or organization has an interest in starting an internship program.
- The business or organization would like to save money on employee training and turnover.

Large corporations and organizations might have potential for organizing several Exploring programs, possibly in different career areas. For example, the corporation might have an employee accounting club, flying club, etc., in addition to career programs.

## THE MAGIC NUMBER!

Membership Goal x 20 = Number of surveys needed

## **Career Interest Survey Suggested Backdater**

BY DATE		DATE COMPLETED
	Secure permission from public schools from top administration –120 days	
	Survey chairman recruited by Exploring Committee –90 days	
	Survey task force members recruited –80 days	
	Survey task force orientation –70 days	
	Set target dates for survey completion –70 days	
	Secure permission from private/parochial/charter schools from top administration –60 days	
	Scan forms ordered (30-pk SKU 618833, 500-pk SKU 629090) –60 days	
	Determine how you will have the forms scanned; council's Scantron scanner, local college, or LFL National Service Center –60 days	
	Identify guidance counselors in school district –50 days	
	Meet with selected guidance counselors for their information needs from the results of survey –35 days	
	Confirm all school campuses are correctly listed on the online survey -35 days	
	Report generation program reviewed –30 days	
	Print/copy teacher instruction sheet -20 days	
	Create a master list of all your schools and assign each a unique three-digit school code -10 days	
	Deliver Scantrons to schools	
	Pick up Scantrons from schools +5 days	
	If shipping your surveys to the LFL National Service Center for scanning, print both of the order forms (see appendix) and following shipping instructions outlined in this guide 10 business days	
	Download Scantron report generator from MyBSA > Resources > Learning for Life > Exploring > Career Interest Surveys	
	Deliver reports to school superintendents, principals, and counselors +30 days	
	Exploring committee after-action meeting to recognize people, evaluate, and plan next year's process +45 days	

## **SECTION 9: Appendix**

•	Sample Scantron form.	. 42
•	U. S. Department of Education letter of support	. 44
•	FREE scanning order form	. 48
•	Online career interest survey agreement	. 49
•	Executive instructions / School counselor "warm up" letter	. 51
•	Teacher instruction sheet - ONLINE	. 53
•	Teacher instruction sheet - SCANTRON	. 54
•	Sample open house invitation letter to students	. 55

## STUDENT 0100 ARTS & HUMANITIES CAREER INTEREST

0101 Actor / Actress

0107 0108 Movie Producer / Director 0106 Interior Designer / Decorator 0105 Fashion Designer / Model 0104 Dancer / Choreographer 0110 Musician / Singer 0109 Music Composer / Conductor 0103 Author / Poet 0102 Artist 0112 Professional Athlete 0111 Photographer Jeweler / Watchmaker

## 0200 AVIATION

0203 0204 Aviation Technician 0201 Aerospace Engineer 0208 Space Flight / Astronaut 0207 Pilot / Flight Engineer 0206 Flight Attendant 0205 Avionics Equipment Technician Airport Operations Director Air Traffic Controller

## 0300 BUSINESS

0301 Accountant / CPA

0307 Computer Programmer 0306 Computer Engineer / Technician 0302 Administrative Assistant 0309 Computer Systems 0305 Compliance Officer 0304 Business Management Analyst 0303 Banking / Finance Computer Support Specialist

0314 Food Service / Restaurant Mgmt 0313 Financial Analyst 0312 Fashion / Merchandise Buyer 0311 Event / Meeting Planner 0310 Entrepreneur / Self-employed Designer / Analyst

0318 Insurance Agent / Underwriter 0317 Information Security Analyst 0316 Human Resource Manager 0315 Hotel Management 0320 Project Manager 0319 Personal Financial Advisor

0321 Real Estate Agent

0325 Stock Broker / Investment Dealer 0324 Software Developer 0323 Small Business Owner / Manager 0322 Sales - Wholesale / Retail 0326 Travel / Recreation Agent

SURVEY

## 0500 COMMUNICATIONS

0506 Journalist / Reporter / Newsp / Mags 0507 Producer - Radio / TV 0505 Information Systems Manager 0504 Graphic Designer 0503 Editor / Newspaper & Magazines 0502 Broadcaster - Radio / TV 0501 Advertising / Marketing Manager 0509 Web Designer / Developer 0508 Public Relations / Crisis Comm Mgr

## 1300 ENGINEERING

1301 Aerospace Engineer

302 Architect

1315 Petroleum Engineer /Tech 1311 Industrial Enginee 1316 Renewable Energy Analyst / Mana 1317 Robotics Engineer / Technician 1314 Metallurgical Engineer 1313 Mechanical Engineer 1312 Landscape Architect 1310 Environmental Engineer / Plan 1318 Surveyor 1308 Electrical Engineer 1307 Design Engineer 1306 Computer Engineer 1305 Civil Engineer / Technician 1309 Electronics Engineer

# 0600 FIRE/EMERGENCY SERVICES

0604 Lifeguard 0603 Fire Inspector / Investigator 0606 Search & Rescue 0605 Paramedic / EMT 0602 Fire Fighter / Rescue Service 3601 Emergency Management Specialist Ski Patrol

## 0700 HEALTH CAREERS

0706 Dental Hygienist 0713 Licensed Practical / Vocational 0712 Laboratory / Medical Technician 0711 Hospital Administrator 0710 Home Health Care Aide 0709 Epidemiologist / Disease study 0708 Dermatologist / Skin Care 0707 Dentist 0705 Dental Asst / Lab Technician 0704 Chiropractor 0703 Audiologist 0702 Athletic Trainer / Sports Medicine 0701 Anesthetist Nurse Specialist

1304 Chemical Engineer 1303 Biomedical Engineer

0812 Sheriff / Deputy 0811 Security Guard 0810 Probation / Parole Officer 0809 Private Detective / Investigator 0808 Police Officer 0805 Game Warden 0804 Federal Law Agent 0803 Crime Scene Investigator (CSI) 0802 Correctional officer 0801 Border Patrol Agent Park Police Military Police

0902 Army 0908 Marine Corps 0905 Coast Guard 0904 City Manager 0901 Air Force

0715 Mental Health Counselor / 0714 Medical Assistant

0716 Nurse, Registered / Practitioner Therapist

0719 Pathologist / Microbiologist 0720 Pharmacist / Pharmacy Technician 0721 Physical / Corrective Therapist 0718 Ophthalmologist / Optometrist 0717 Occupational Therapist

0722 Physician / Surgeon

0723 Physician's Assistant

0725 Radiologist / X-ray Technician 0726 Respiratory Therapist 0727 Speech Language Pathologist 0728 Veterinarian / Veterinary Technician 0724 Psychologist ( Psychiathist

1713 Hydrologist 1714 Marine Biologist

## 0800 LAW ENFORCEMENT

0813 State Police / Hwy Patrol

0034 Music, Playing / Composing 0033 Model Building 0030 Ice Skating / Hockey 0028 Horseback Riding 0025 Geocaching / Orienteering 0039 Rock Climbing / 0044 Scrapbooking 0042 Running / Cross Country 0043 Sailing / Boating 0040 Roller Skating / Inline 0037 Reading / Writing 0036 Racquet Sports 0041 Rowing / Sculling 0038 Robotics Kappelling

0029 Hunting

0027 Gymnastics 0026 Golf 0024 Genealogy

0007

Basketball

0005 Astronomy

Baseball / Softball

0004 Art / Painting / Sculpting

0015 Collecting, Card / Coin / Stamp

0013 Cave Exploring / Spelunking 0014 Cheerleading / Dance squad 0012 Canoeing / Rafting / Kayaking

0016 Cooking

0003 Archery

0002 Amateur / Ham Radio 0001 Aerobics / Pilates / Yoga HOBBY/RECREATIONAL INTEREST.

0008 BMX / Mountain Biking

0019 Dance / Tap / Ballet / Jazz

0032 Magic 0031 Languages 0018 Cycling 0017 Creative Writing

Board games / Chess

0011 Camping / Backpacking

0022 Football

0021 Fishing / Fly Tying 0020 Extreme Sports

0023 Gaming / Online Gaming

0035 Photography

Hiking

0010 Bowling

0913 Politician 0912 Paralegal 0911 Navy 0910 National Guard 0909 Military Career

## 1700 SCIENCE

1703 Astronaut / Mission 1702 Archaeologist 1701 Anthropologist Specialist

705 Biochemist 704 Astronomer

1708 Computer Programmer 1709 Ecologist 1/710 Farmer / Rancher / Livestock 712 Geneticist 111 Forensic Scientist 7,07 Chemist Biologist

1716 Meteorologist / Weather 1715 Mathematician / Statistician Oceanographer Scientist

## 1718 Physicist / Nuclear Scientist 1719 Wildlife / Fish Manager 1717 Nuclear Technician 720 Zoologist / Zoo Director

## 1400 SKILLED TRADES

404 Automotive Technician 1403 Auto Body Repair 1401 Animal Control Officer 405 Brick / Cement / Stone Mason 402 Appliance Repair / Service

0045 Scuba / Skin Diving Skating / Skateboarding 0049 Soccer 0047 Singing poarding

0046 Shooting Sports 0050 Surfing / Paddle 0053 Travel 0051 Swimming / Diving 0048 Snow Skiing / Snowmobiling Snowboarding Black Powder

0052 Track and Field Sports 0060 Wrestling

## 0900 LAW, GOVERNMENT & PUBLIC SERVICE

1406 Building Contractor

Carpenter

0907 Judge / Magistrate 0903 Attorney / Lawyer Court Reporter 1415 1416 1414 Energy Lineworkers 1411 Drafter / CADD Operator 1410 Cosmetologist / Barber 1421 Landscaper / Gardener 1420 Homemaker / Stay-at-home 1419 Heavy Equipment Operator 1418 Heating, Ventilation, Air 1417 Forester / Lumberjack 1413 Electrician 1412 Driver - Truck / Bus 1425 Plumber / Pipe Fitter 1409 Construction Worker 1408 Chef / Baker 424 Natural Gas Technician Machinist / Tool & Die Logistician Conditioning Technician Farmer / Rancher **Energy Technicians** 

## 1500 SOCIAL SERVICES

427 Welder

426 Water Treatment Operator

1512 Personal Fitness Trainer 1508 Family / Marriage Counselor 1514 School Guidance Counselor 1513 Rehabilitation Counselor 1510 Librarian 1507 Education / College Faculty 1506 Drug / Alcohol Counselor 1505 Dietician / Nutritionist 1503 Child Care Worker 1502 Adult Education Teacher 1519 Youth Organization 1518 Teacher / Special Education 1517 Teacher 1516 Social / Welfare Worker 1511 Museum Director / Curator 1504 Clergyman / Missionary 1501 Adult Care Attendant Professional Administrator School Principal Historian Funeral Director

0056 Water Skiing / 0059 Woodworking 0058 Wilderness Survival 0057 Weight Lifting 0055 Volunteering / 0054 Volleyball Wake Boarding Carving Community Service



TO: Local council professionals

FROM: National Learning for Life and Exploring Office

RE: Career Interest Surveys

What to do with the attached letter from the U.S. Department of Education

We are excited to share the letter of support of the Career Interest Surveys from the U.S. Department of Education, Family Policy Compliance Office. The letter addresses the methods that councils and schools can use to administer the Career Interest Survey without breaking FERPA (Family Educational Rights and Privacy Act) or PPRA (Protection of Pupil Rights Amendment) laws.

So what should you do with this letter?

- 1. Read it! Become familiar with the lingo, the laws, and the survey administration methods outlined within the letter.
- 2. Become confident in explaining the different survey administration methods allowed.
- 3. Provide a copy of the letter (without this cover sheet) to school administrators during your "sales pitch." Whether or not they decide to utilize Learning for Life's Career Interest Survey, the letter will allow you to build a transparent relationship with your local schools.

Keywords and phrases with which you should become familiar from reading the letter:

Disclosure of PII FERPA PPRA

LEA SEA Parents' rights policy
Education record DOE Eight protected areas

It's also important to note that federal laws do not allow students under the age of 13 to take the online career interest survey. If they do, the data they enter will not be saved.

## TATES OF BUILD

## UNITED STATES DEPARTMENT OF EDUCATION

## OFFICE OF MANAGEMENT

December 23, 2013

Dear Superintendents, Principals, and Guidance Counselors:

This is in response to a request from Learning for Life, a non-profit organization, to provide guidance to public schools involved in the Learning for Life Exploring program on the applicability of the Protection of Pupil Rights Amendment (PPRA) and the Family Educational Rights and Privacy Act (FERPA) when administering the Learning for Life Exploring (Exploring) Career Interest Survey (Exploring Survey) to students. Specifically, this letter discusses the applicability of PPRA and FERPA to the paper Exploring Survey utilized by many of Exploring's associates around the country, as well as the Exploring Survey which students complete online.

The U.S. Department of Education (Department) is familiar with Exploring and its career education program designed to help young men and women from the 6th grade through 20 years old make more informed future career decisions by providing students with real-life career experiences. In order to find out in what careers students are interested, the Exploring Survey, which is voluntary, is administered to students. The Exploring Survey captures personally identifiable information (PII) such as name, address, email, gender, date of birth, phone number, school, grade, ethnicity, and career interests. The Department understands that the Exploring Survey is provided to students in one of three ways: (1) a Web site in which students provide direct response to the Exploring Survey and submit to Exploring through the Web site; (2) Exploring associates ("local executives") around the country come into the schools, administer the Exploring Surveys, and take the completed Exploring Surveys with them; and (3) the local Exploring executives drop off the Exploring Surveys with guidance counselors or other school officials, who then give the Exploring Surveys, take them up, and return them to Exploring. The Exploring Survey results are provided to the schools for use by guidance counselors and Exploring programs in schools to assist students in making career decisions.

Local educational agencies (LEAs) and individual schools that receive funding under any program administered by the Department are obligated to be compliant with the requirements under PPRA and FERPA. Thus, schools must assure that the Exploring Survey is administered in a manner that is compliant with these laws. Below we discuss the provisions in PPRA and FERPA that may be applicable to the administering of the Exploring Survey.

## Protection of Pupil Rights Amendment

The PPRA applies to the programs and activities of an LEA, or other recipient of funds under any program funded by the Department. The PPRA statute is found at 20 U.S.C. § 1232h. It governs the administration to students of a survey, analysis, or evaluation that concerns one or more of the following eight protected areas:

- 1. political affiliations or beliefs of the student or the student's parent;
- 2. mental or psychological problems of the student or the student's family;
- 3. sex behavior or attitudes;
- 4. illegal, anti-social, self-incriminating, or demeaning behavior;
- 5. critical appraisals of other individuals with whom respondents have close family relationships;
- 6. legally recognized privileged or analogous relationships, such as those of lawyers, physicians, and ministers;
- 7. religious practices, affiliations, or beliefs of the student or student's parent; or
- 8. income (other than that required by law to determine eligibility for participation in a program or for receiving financial assistance under such program).

We have been assured that none of these types of questions are being asked in the Exploring Survey. If that is the case, the right for parents to opt out of surveys that contain one or more of the eight protected areas would not apply to the Exploring Survey. However, you should be aware of another provision of PPRA that would relate to the Exploring Survey.

The PPRA requires LEAs to work with parents to develop and adopt policies on certain items, unless the LEA or State educational agency (SEA) established comparable policies on or before January 8, 2002. In relevant part, the LEA must adopt a policy that addresses the right of parents to inspect, upon request, a survey created by a third party before the survey is administered or distributed by a school to students and the procedure for granting a request by a parent for such access. (The survey does not have to include any of the eight protected areas of information listed above.) Accordingly, if the school administers the Exploring Survey, parents have a right to inspect, upon request, the survey before it is administered to students. Additionally, if a school does not have a policy in place about surveys, including third party surveys, then the school cannot issue the Exploring Survey until such a policy is implemented. See 20 U.S.C. § 1232h(c)(I)(A)(i). Depending on the school policy, parents may or may not have an opportunity to opt their children out of participation in the Exploring Survey.

## Family Educational Rights and Privacy Act

FERPA is a Federal law that affords parents the right to have access to their children's education records, the right to seek to have the records amended, and the right to have some control over the disclosure of information from the records. These rights transfer to the student when he or she turns 18 years of age or enters a postsecondary educational institution at any age ("eligible student"). Education records are those records that are directly related to a student and that are maintained by the school or LEA or a party acting for the school or LEA. Parents or eligible students must provide written consent prior to the disclosure of PII from education records to third parties, unless one of the exceptions to FERPA's general consent requirement applies. The FERPA regulations are found at 34 CFR Part 99, which you can find on our Web site:

## http://www2.ed.gov/policy/gen/reg/ferpa/index.html.

While FERPA does not address whether or not a school may administer a survey to students, it does address whether a school can disclose completed surveys that include personally identifiable information to a third party. In the case of the Exploring Survey, there are two ways in which the completed Exploring Surveys may be shared with the Exploring executives. One way is to have parents and eligible students provide consent before disclosing the Exploring Survey to Exploring or any other party. A second way is to have local Exploring executives come into the schools,

administer the Exploring Surveys, and take the completed Exploring Surveys with them. The Exploring Surveys administered in this scenario are not at any time maintained by the school or LEA or a party acting for the school or LEA, and thus would generally not meet the definition of an "education record" under FERPA.

Similarly, if students choose to take the Exploring Survey online at the Exploring Web site, FERPA would not generally apply as the Exploring Survey is not maintained by the school. However, the results of the students' Exploring Surveys that include PII from student education records and are provided to and maintained by the school would meet the definition of an education record under FERPA. Thus, the PII in the Exploring Survey results maintained by the school can only be disclosed to a third party with the written consent of the parent or eligible student, unless an exception to the written consent provision applies. School officials should ensure that parents and students are informed of the purpose of the Exploring Survey, that it is being conducted by Exploring and not the school, and that their participation is completely voluntary. Further, if this is the case, school officials should also ensure parents and students that the completed Exploring Surveys are not going to be maintained by the school or become part of their education records.

For a more complete explanation of an LEA's responsibility under both FERPA and PPRA, please see "Notices to LEAs and SEAs Regarding Responsibilities under FERPA & PPRA" on our Web site:

http://www2.ed.gov/policy/gen/guid /:fpco/hottopicslindex.html . Additionally, if you have any questions about these laws in general or this letter in particular, please do not hesitate to contact us at <a href="FERPA@ed.gov">FERPA@ed.gov</a> or by calling (202) 260-3887.

Sincerely,

Dale King Director

Family Policy Compliance Office



## **Scantron<sup>©</sup> Scanning**

## **Council Contact Information Form**

Please fill in the below information so that we may email the data files to you after scanning.

Council Number:	
Council Name:	
Contact Person:	
Contact Phone: _	<del></del>
Contact email:	

Please include one copy of this form in <a href="mailto:each">each</a> box of forms sent for processing.

Box	of		•



## **Scantron<sup>©</sup> Scanning**

## **School Cover Sheet**

Please fill out and place one of these sheets on top of each batch of Scantron forms per school.

Council Number	
School Name:	
School Code:	
School Code	

Council Number



## **Online Career Interest Survey**

## **AGREEMENT**

To align with school districts across the country that are shifting to online and digital formats, the Online Career Interest Survey has been developed.

<u>Access</u>: The survey is accessed over a secure website at <u>www.exploringyourcareer.com</u> so that anyone with internet access and a computer or smartphone may complete the survey, including home-school students.

<u>Data</u>: Data will be available only to councils that have completed this application and submitted their payment. Online data is connected to an individual council based on student zip codes. The data is sent to a secure website that is accessed by password. Passwords to access data will be council assigned to a maximum of five council staff members. Raw data will be available to councils in an Excel spreadsheet or a delimited (.dlm) format. The delimited file is used in the Access Online Career Interest Survey Report Generator provided along with instructions. Schools will not have direct access to their results, but must obtain them from their local council.

<u>Custom Survey Questions</u>: The survey has a feature for adding six questions requiring a "Yes" or "No" response that can be customized for each school.

<u>Sponsors</u>: Each council will have the ability to create, add, and delete sponsors for their council area survey. The sponsors will appear on the thank you page once the student completes the survey. Placement is in both the upper right and left corners. Up to two sponsor logos can be added. Each can be clickable to a designated link such as a website for the student to learn more about the sponsor.

<u>Price</u>: The online career interest survey cost is an annual flat rate based on council classification and includes an unlimited number of schools and surveys.

Council Classification	Annual Fee	
Any council that commits to participate in Exploring Explosion*	FREE	
500	<b>\$0</b>	
400	\$0	
300	\$0	
200	<b>\$0</b>	
100	<b>\$0</b>	

<sup>\*</sup>For more information go to www.exploringexplosion.org.

<u>School Names</u>: School names are provided on a drop-down menu based on the state and city where the student attends school. All councils will have two generic options: "Home school" and "Other \_\_\_\_\_\_" in the event a school name is omitted. To update or correct school names email the school NAME, CITY, STATE & ZIP to <u>exploring@lflmail.org</u>.

Questions: Please contact us at exploring@lflmail.org or 972-580-2433.



## **Online Career Interest Survey**

## **AGREEMENT**

Council Name:	C	ouncil No
Contact Person:		
Email:	Phone:	
Street Address:		
City:	State:	Zip:
•	of the Learning for Life National Service Center, you instructions for setting up individual usernames angnup.	
	pplicable, allows access to our council's Online Care r account activation date. Our council classification	·
Scout Executive Printed Name	Scout Executive Signature	Date

## Learning for Life, 1325 West Walnut Hill Lane, Irving, Texas 75038

Council Classification	Annual Fee
Any council that commits to participate in the Exploring Explosion*	FREE
500	\$0
400	\$0
300	\$0
200	\$0
100	\$0

<sup>\*</sup>For more information regarding Exploring Explosion go to www.exploringexplosion.org.



## EXPLORING EXECUTIVE INSTRUCTIONS School Counselor "Warm-Up" Letter

The purpose of the school counselor "warm-up" letter is to introduce the Exploring program, which will lead into a discussion about career interest surveys.

- 1. Review the letter template on the next page and fill in the spaces with your own, local information.
- 2. Include an Exploring sales kit (BIN SKU 638289) with the letter in the folder pocket inside the back cover.
- 3. Aim to mail letters **before spring break** every year.
- 4. OPTIONAL: Attach a list of current clubs/posts with contact information for each post Advisor if you have an impressive list for your area.
- 5. Follow up the letter with a phone call **no more than two weeks after** the letter is mailed. This is your chance to create credibility; don't pass it up!
- 6. Use the phone call to 1) schedule a face-to-face meeting, and 2) answer ONLY their initial questions about the Exploring program.
- 7. Use the face-to-face meeting to "sell" the Exploring program. When they express their approval of the program, suggest the career interest surveys either online or in Scantron form as a tool to match their students with your Exploring programs.

TIP!

<u>Before</u> calling or meeting the counselor review the "Overcoming Career Interest Survey Objections" on page 7 in this guidebook.

(Date)

(School Counselor)

Dear (Name):

In light of the recent emphasis from the Department of Education on career education, I want to be sure that you are aware of the hands-on career Exploring programs in your community. Exploring is a unique career exploration program for young men and women in sixth grade and up. Our program provides an ideal link between the academic environment and the real world.

Students not only gain valuable experience to include on their college, job, and scholarship applications, but also develop a mentoring relationship with business professionals from the career field of their choice. You've heard the phrase "it takes a village to raise a child." Exploring is that village! Adult volunteers are subject matter experts in their fields and are trained in age-appropriate program delivery. Consequently, the students gain knowledge in a specific career field as well as ethics, professionalism, and leadership skills, all of which will prepare them for their upcoming transition from school to career or work.

In our area, we have Exploring programs available to your students in the areas of:

- (Career Field)
- (Career Field)
- (Career Field)

These Exploring programs act as an extension of classroom content and after-school club experiences (i.e., FFA, HOSA, etc.).

I will contact you soon to evaluate the options in possibly matching your students with the Exploring programs in our community. In the meantime, please feel free to contact me using the information below.

Sincerely,

(LFL Professional)



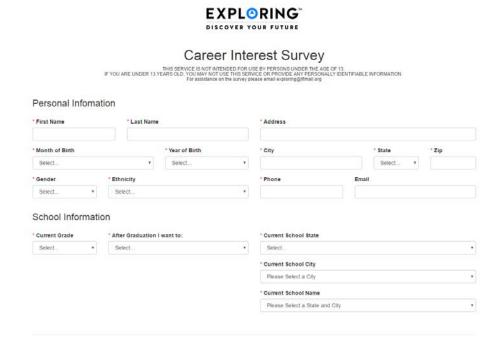
## **Teacher Instruction Sheet Online Career Survey**

www.exploringyourcareer.com

Exploring is a career education program for high school—age young men and women based on a unique and dynamic connection between youth and the businesses in their communities. Local organizations are matched to the interests of young people in the community using the career interest survey. The result is a program of activities that helps youth pursue their special interests, grow, and develop. Many times these programs provide a hands-on experience, which could enhance financial success, career preparation, and college endorsements. Please ask the students to complete the five- to ten-minute online career interest survey.

## Instructions to students:

- 1. Go to <a href="www.exploringyourcareer.com">www.exploringyourcareer.com</a>. If you are on a mobile device, consider tilting your device to a landscape position so you can view content more easily.
- 2. Choose your top two (2) career choices and top two (2) hobby choices by selecting "1st choice" and "2nd choice" next to your selections.
- 3. Click "Submit" at the very bottom of the page after making your four (4) selections.
- 4. Your response on the survey may result in an invitation by a local company, business, or organization for you to participate in a hands-on career program in a field in which you have selected as one of your interests. Your personal information WILL NOT be shared with others.



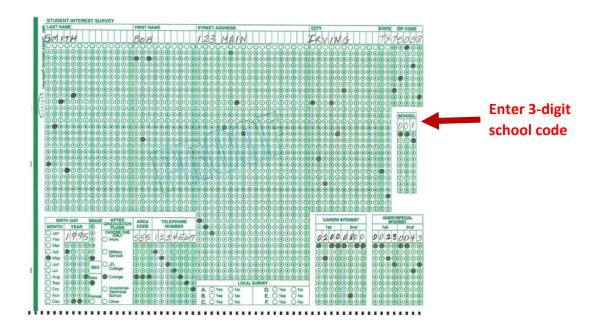


## **Teacher Instruction Sheet** | Scantron Career Survey

<b>School Name:</b>	3-Digit School Code: *	<b>k</b>

## PLEASE READ THE FOLLOWING TO STUDENTS PRIOR TO FILLING OUT SURVEY:

- ☐ Your responses to this survey may result in an invitation by a company, business, or organization to participate in a program in a career interest you have chosen."
- "Please choose your responses carefully"
- $\square$  "Using a #2 pencil (NO PEN), fill in your name, address, date of birth, and phone number."
- "Leave space between your house number and street name for address. Please fill in the blank circles for the spaces between your house number and the name of your street. If you do not fill in the blank circles, the computer cannot read your address correctly."
- "Fill in each circle completely under your name and address using heavy, dark marks."
- $\Box$  "Fill in the 3-digit Career Interest Survey code (assigned by Exploring representative), which is \_\_\_\_\_
- □ "Do not make stray marks on the form and do not fold the form."
- "Please erase cleanly any mark you want to change."
- "From the codes on the back, select your top 2 career choices, and top 2 hobby choices, and place those code numbers where indicated on the lower right front of the form."
- ☐ If your school elects to utilize the 'yes/no' questions: "Please answer YES or NO to the attached six questions." Each school determines the questions to be asked, but all students must answer the same six questions. Questions must be presented to the students in the order they are listed on the page.





## SAMPLE LETTER to Students Open House Invitation

Dear Student,

We are pleased to invite you to take an opportunity to learn more about potential careers in **Engineering and Technology**. Through a partnership between the **Penn State Behrend School of Engineering** and **American Institute of Architects**, we have developed a program specifically for high school students. We will be diving into several career paths including Mechanical Engineering, Plastics, Industrial Engineering, Computer Science, Electrical Engineering, Manufacturing, and Software Engineering.

There will be an open house held on **Wednesday, November 19<sup>th</sup> from 6:00 pm to 7:30 pm** in the **Samuel Black Conference Center at the Burke Center** located on the campus of Penn State Behrend. Parking is located in the adjacent parking garage. This session will provide you with an orientation for the Explorer Program and more details about the program. You'll have the opportunity to experience a wide variety of engineering careers, explore top engineering facilities, and most importantly start down the path to a rewarding career!

This program is the first of its kind here in Erie and we hope you'll join us for a great year. Our meetings will typically be once each month from December through May. If you decide to join the Engineering Explorers there is a registration fee of \$36 which may be paid at the open house. Checks may be made payable to "French Creek Council."

If you have any questions or cannot attend the open house please contact Jared Magoon at 123-456-7890 or first.last@scouting.org. Please feel free to bring your friends who may have similar career interests.

Sincerely,

Exploring Executive Learning for Life™